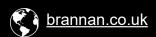
sales@brannan.co.uk

Product data sheet





PG040 - FULLY STAINLESS STEEL PRESSURE GAUGE





Product features:

- Stainless steel 316/316L/Monel wetted parts for corrosive pressure media
- 1% accuracy (0.5% optional)
- · Connection and case welded
- Ingress protection IP 67
- Silicone, glycerine or halocarbon filling available
- Wide choice of pressure ranges
- Brannan quality and accuracy
- For harsh and corrosive environments and pressure media
- Range of associated accessories available

Applications:

- Chemical and petrochemicals
- · Heating, ventilation, air-conditioning
- Pulp and paper industry
- Pumps, compressors, hydraulic presses
- Pneumatics
- · Outdoor installations

- · Oil and gas
- Food and beverage industry
- Machine and apparatus construction
- High humidity installations
- Hydraulics

Standard product specifications:

otanuaru product specincations.						
Dial diameters	63mm, 100mm, 115mm & 150mm					
Design	BS EN 837					
Safety category	63mm: 0 (no blow-out device), 100mm, 115mm & 150mm: S1 (blow-out device gauge)					
Accuracy class	mm: 1.6%, 100mm, 115mm & 150mm: 1.0% (0.5% optional)					
Ranges	-1 to 24 bar & psi through to 0 to 2500 bar & psi					
Case	Stainless steel 304 (316 available on request)					
Process connection	1/8", 1/4", 3/8" & 1/2" BSP/NPT/BSPT (others available on request)					
Connection orientation						
Connection material						
Bezel						
Measuring principle	Bourdon tube stainless steel 316 (optional SS 316L or Monel)					
Movement	Stainless steel 304					
	Tempered safety glass (laminated safety glass optional)					
Pointer	63mm: black aluminium, others: black aluminium micro adjustable					
Filling	Dry, glycerine, silicone or halocarbon					
Working pressure	Steady: 75% full scale range					
	Fluctuating: 60% full scale range					
	Short time: full scale range					
Operating temperature	Ambient: -40 to +60°C (dry, silicone filled or halocarbon filled), -7 to +60°C (glycerine filled)					
	Medium: -40 to +200°C (dry), -10 to +100°C (silicone filled or halocarbon filled), -7 to +60°C (glycerine filled)					
Storage temperature						
Temperature effect	When temperature of the pressure element deviates from reference temperature of					
	20°C the maximum additional error is +/-0.4 per 10°C of the span rising and falling					
Ingress protection						
Calibration	,					
	or statement of conformity, if required					



sales@brannan.co.uk

Product data sheet

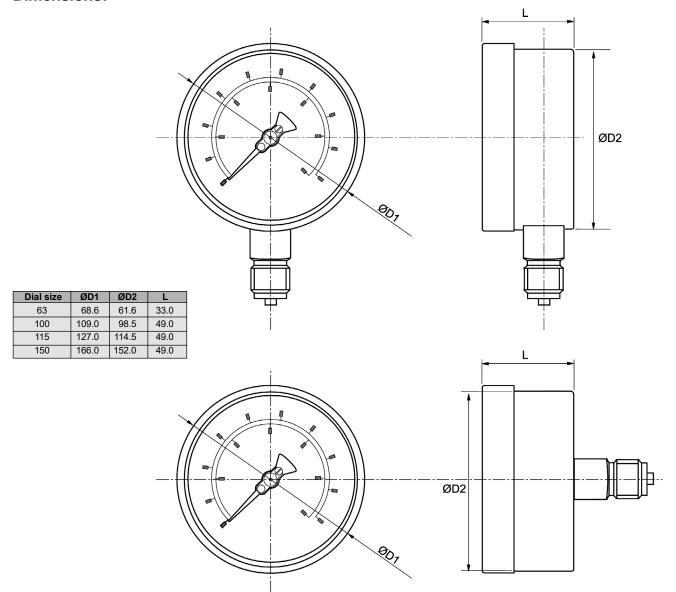




Max working pressure per connection type:

For SS 316 material				
Thread	Max pressure			
1/8" BSP/NPT	400 bar			
1/4" BSP/NPT	1000 bar			
3/8" BSP	1000 bar			
1/2" BSP	1600 bar			
1/2" NPT	1000 bar			
9/16-18 UNF-2B (F)	2500 bar			

Dimensions:








Product data sheet





Product numbers:

The following PG040 pressure gauges are usually kept in stock at Brannan and can therefore be ordered on the below numbers.

- * These products are bar dominant, black, bar outer scale, red, psi inner scale.
- **These products are psi dominant, red, psi outer scale, black, bar inner scale.

	1/2" BSP bottom connection						
Range	Ø100mm		Ø115mm		Ø150mm		
	Dry	Gly. filled	Dry	Gly. filled	Dry	Gly. filled	
0 to 6 bar & psi*	37/893/0	37/893/5	-	-	-	-	
0 to 10 bar & psi*	37/894/0	37/894/5	-	-	-	-	
0 to 16 bar & psi*	37/895/0	37/895/5	-	-	-	-	
0 to 160 psi & bar**	35/405/1	35/405/5	35/435/1	35/435/5	35/465/1	35/465/5	
0 to 230 psi & bar**	35/406/1	35/406/5	35/436/1	35/436/5	35/466/1	35/466/5	
0 to 300 psi & bar**	35/407/1	35/407/5	35/437/1	35/437/5	35/467/1	35/467/5	
0 to 400 psi & bar**	35/408/1	35/408/5	35/438/1	35/438/5	35/468/1	35/468/5	

Other PG040 dials are ordered to specific customer specifications. Please use matrix below to create your unique ordering product reference.

Make	Model	Dial	Ranges	Units	Connection	Connection	Filling	Extras
Brannan (BRN)	PG040 (PG40)	63mm (63) 100mm (100) 115mm (115) 150mm (150)	-1 to 24 bar (-1+24) -30 to 350 Hg/Psi (-30+350) through to 0 to 2500 bar (0+2500) 0 to 36250 Psi (0+36250)	Bar only (black) (B) Psi only (black) (P) Bar outer (black) / psi inner (red) (BP) Psi outer (red) / bar inner (black) (PB) kPa outer (black) / Psi inner (red) (KP) Psi outer (red) / kPa inner (black) (PK)	size 1/8" BSP ₁ (1) 1/8" NPT ₁ (2) 1/4" BSP ₁ (3) 1/4" NPT ₁ (4) 3/8" BSP ₂ (5) 3/8" NPT ₂ (6) 1/2" BSP ₂ (7) 1/2" NPT ₂ (8) 1/8" BSPT ₁ (9) 1/4" BSPT (10) 3/8" BSPT ₂ (11) 1/2" BSPT ₂ (12) 9/16-18 UNF-2B (Female) (20) 1.63mm only NB. Others available on request	Bottom (BO) Centre back (CB) Lower back (LB)	Dry - no filling (D) Glycerine (G) Silicone (S) Halocarbon (H)	Laminated safety glass window (LG) Front flange (FF) Back flange (BF) U clamp (UCL) 316L wetted parts (316L) Monel wetted parts (MON) 0.5% accuracy (0.5%) Materials test certificate (MTC) NB. When more than one extra is required, please separate each code with a hyphen when building your product reference

Order example:

Make	Model	Dial diameter	Ranges	Units	Connection size	Connection orientation	Filling	Extras
BRN	PG40	100	0+10	В	7	во	D	LG-FF

Product reference: BRNPG40/100/0+10/B/7/BO/D/LG-FF

Calibration product numbers:

Other calibration types available on request

Calibration	No of points	Product number
UKAS	5pt	49/075/0
Traceable to	5pt	49/060/0
National Standards		

